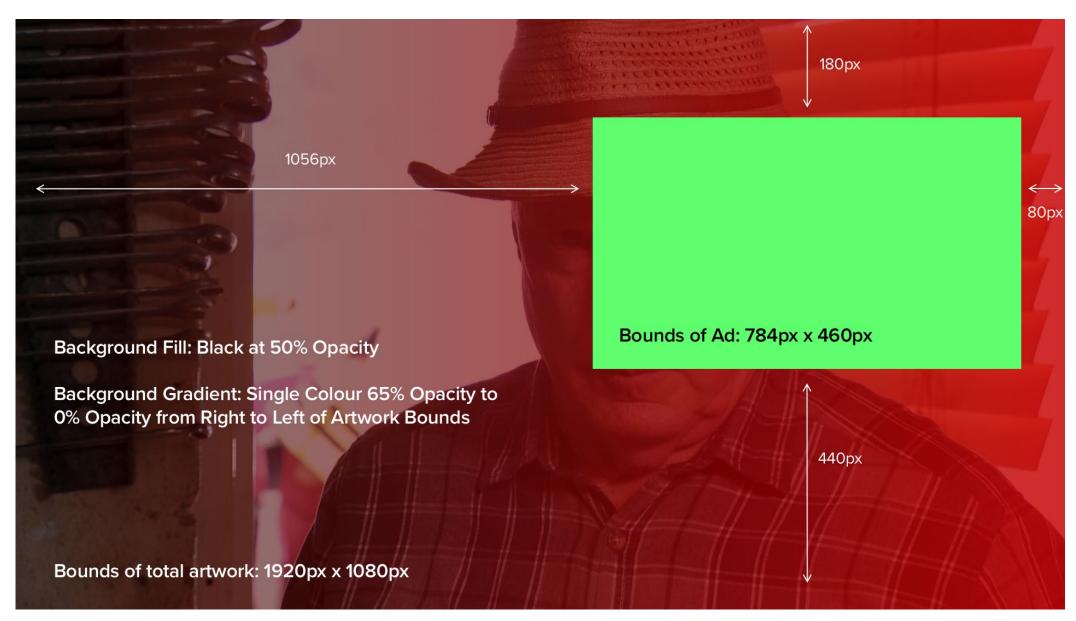


Guidelines for Telstra TV



Guidelines for Samsung, Apple TV, PS4 and LG TVs



What is a freeze frame artwork?

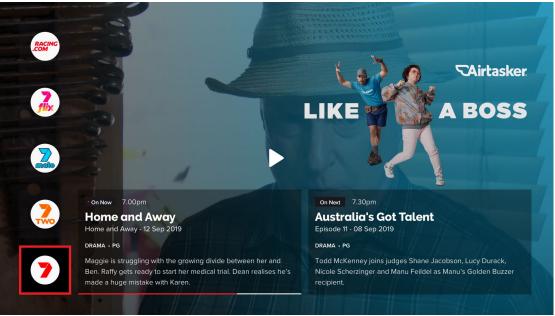
A non-disruptive, non-intrusive user-initiated ad experience that appears when a viewer presses pause when watching content.

Working with our Template

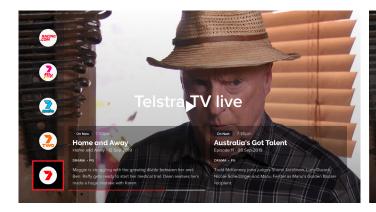
The template includes two groups of layers

- 1) Safety Areas & Sample TV UI
- 2) Your client ad artwork with gradient background and fill
- 1) Safety Areas & Sample TV UI group indicates: artwork boundaries, TV UI overlays (for both live and VOD) that can help you see how buttons and text will overlay on your artwork. Video stills have also been provided to see how your ad will sit over content. Art Safe Area: This is the prescribed area to place your client artwork. Keep all assets (branding, text & imagery) within the prescribed safe zone.
- 2) While your ad branding is restricted to the 526px x 310px safe zone, the artwork background will fill the 1280px x 720px screen. Your artwork has the option to have a single colour gradient; this colour should integrate smoothly with your ad as well as the TV UI.

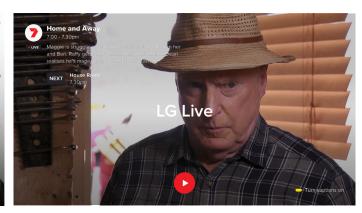
Please note: Before exporting your ad it is your responsibility to test how it looks with the TV UI overlays and video still backgrounds.







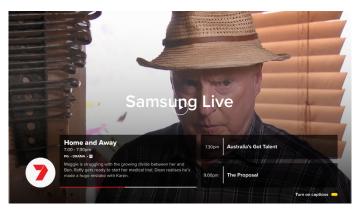






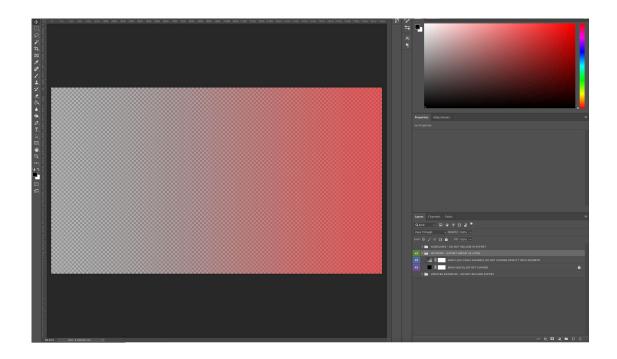












Access to 7plus Template

CLICK HERE TO DOWNLOAD TEMPLATES FROM DROPBOX